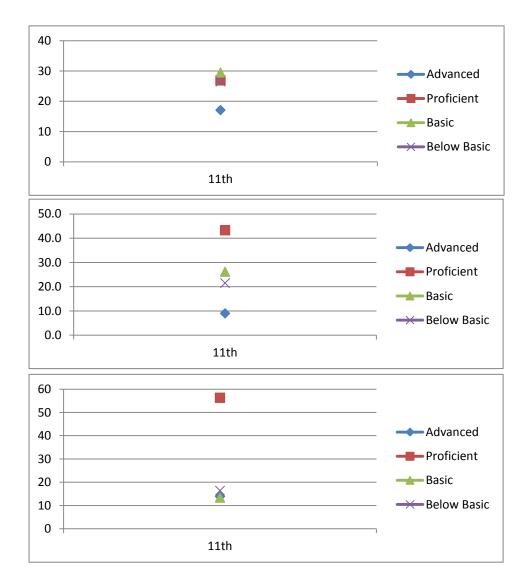
West Perry Cl	ass of 2003	
Math		
Advanced	17.1	
Proficient	26.9	
Basic	29.5	
Below Basic	26.5	
	11th	
	2001-2002	
Reading		
Advanced	9.0	
Proficient	43.3	
Basic	26.2	
Below Basic	21.5	
	11th	
	2001-2002	
\A/witing		
Writing Advanced	13.9	
	56.3	
Proficient	56.3 13.4	
Basic		
Below Basic	16.4	
	11th	
	2001-2002	



Science

Advanced Proficient Basic

Below Basic

11th

2001-2002

Math		
Advanced	16.3	
Proficient	23.8	
Basic	29.2	
Below Basic	30.7	
	11th	
	2002-2003	
Reading		
Advanced	13.4	
Proficient	36.8	
Basic	24.9	
Below Basic	24.9	
	11th	
	2002-2003	
Writing		
Advanced	4.0	
Proficient	60.6	
Basic	21.7	
Below Basic	13.6	
	11th	
	2002-2003	

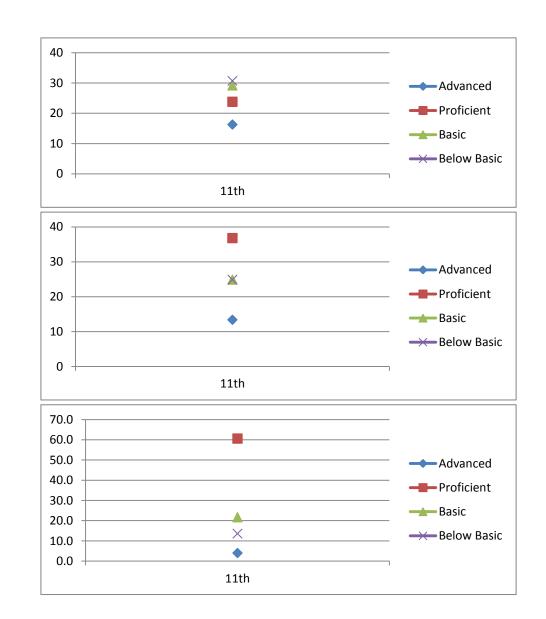


Advanced Proficient Basic


Below Basic

11th

2002-2003



West Perry Class of 2005		
Math		
Advanced	19.1	
Proficient	26.5	
Basic	19.6	
Below Basic	34.8	
	11th	
	2003-2004	
Reading		
Advanced	18.0	
Proficient	39.0	
Basic	18.0	
Below Basic	24.9	
	11th	
	2003-2004	



Writing

Advanced Proficient Basic

Below Basic

11th

2003-2004

Science

Advanced Proficient Basic

Below Basic

11th

2003-2004

Math		
Advanced	19.3	21.7
Proficient	27.8	28.5
Basic	26.0	16.3
Below Basic	26.9	33.52
	8th	11th
	2001-2002	2004-2005

Advanced	17.1	29.9
Proficient	37.8	32.6
Basic	25.7	15.8
Below Basic	19.4	21.7
	8th	11th
	2001-2002	2004-2005

W	riti	ng
---	------	----

Advanced	4.2
Proficient	57.1
Basic	15.6
Below Basic	23.1
	11th
	2004-2005

Science

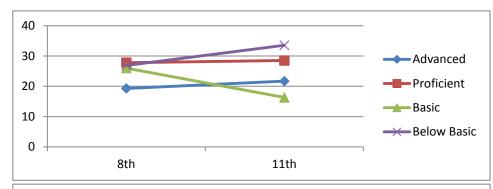
Advanced Proficient

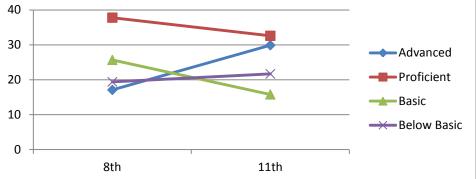
Basic

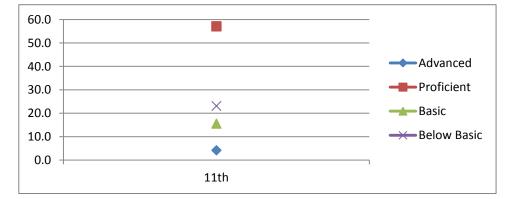
Below Basic

8th 11th

2001-2002 2004-2005







Math		
Advanced	19.7	23.0
Proficient	30.5	27.4
Basic	19.2	19.5
Below Basic	30.5	30.1
	8th	11th
	2002-2003	2005-2006
Reading		
Advanced	25.5	32.7
Proficient	39.3	28.8
Basic	18.4	19.5
Below Basic	16.7	19.0
	8th	11th
	2002-2003	2005-2006

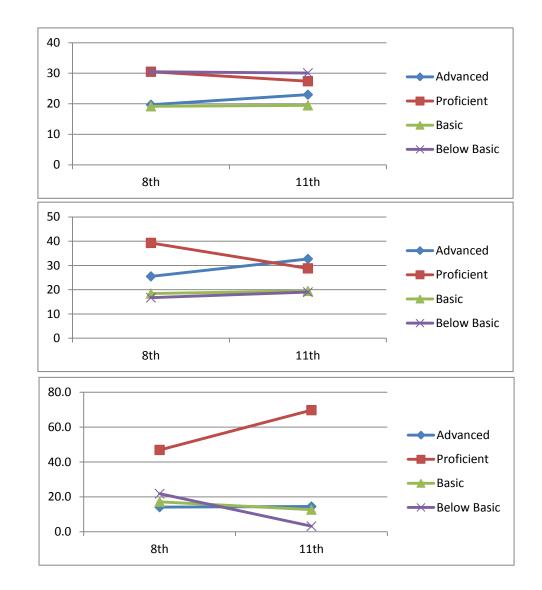
writing		
Advanced	14.1	14.5
Proficient	46.9	69.7
Basic	17.2	12.7
Below Basic	21.8	3.2
	8th	11th
	2002-2003	2005-2006

Science

Advanced Proficient Basic

Below Basic

8th 11th 2002-2003 2005-2006



Math		
Advanced	23.2	16.4
Proficient	35.1	33.3
Basic	23.2	22.4
Below Basic	18.5	27.9
	8th	11th
	2003-2004	2006-2007

Reading

Advanced	29.4	19.4
Proficient	39.8	42.3
Basic	15.6	16.4
Below Basic	15.2	21.9
	8th	11th
	2003-2004	2006-2007

Writing	5
---------	---

Advanced	7.7
Proficient	80.2
Basic	11.3
Below Basic	0.8
	11th
	2006-2007

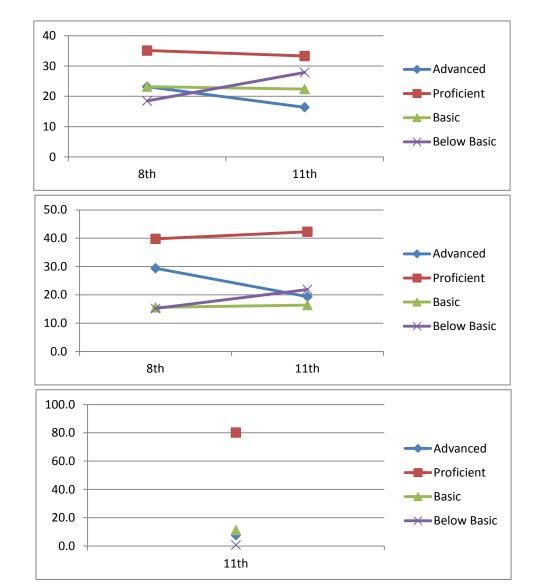
Science

Advanced Proficient Basic

Dasic

Below Basic

8th 11th 2003-2004 2006-2007



Math			
Advanced	20.1	31.8	12.6
Proficient	17.8	24.4	23.7
Basic	28.2	22.6	21.1
Below Basic	33.8	21.2	42.6
	5th	8th	11th
	2001-2002	2004-2005	2007-2008

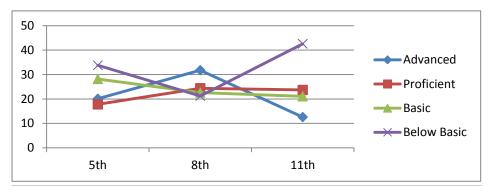
Reading			
Advanced	11.8	24.9	15.3
Proficient	34.1	29.5	33.2
Basic	25.9	20.7	24.2
Below Basic	28.0	24.9	27.4
	5th	8th	11th
	2001-2002	2004-2005	2007-2008

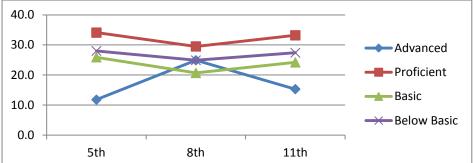
Writing	,
---------	---

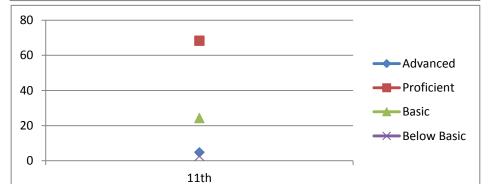
Advanced	4.8	
Proficient	68.3	
Basic	24.3	
Below Basic	2.6	
	11th	
	2007-2008	

Science

Advanced	6.0
Proficient	19.0
Basic	50.0
Below Basic	25.0
	11th
	2007-2008









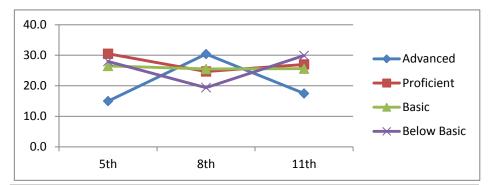
Math			
Advanced	15.0	30.4	17.5
Proficient	30.5	24.7	27.0
Basic	26.5	25.5	25.6
Below Basic	28.0	19.4	29.9
	5th	8th	11th
	2002-2003	2005-2006	2008-2009

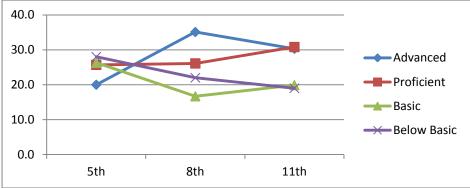
Reading				
Advanced	20.0	35.1	30.3	
Proficient	25.7	26.1	30.8	
Basic	26.3	16.7	19.9	
Below Basic	28.0	22.0	19.0	
	5th	8th	11th	
	2002-2003	2005-2006	2008-2009	

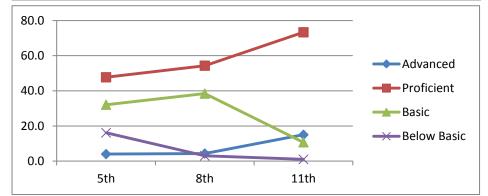
Writing			
Advanced	4.0	4.3	15.0
Proficient	47.7	54.3	73.3
Basic	32.1	38.4	10.7
Below Basic	16.1	3.0	1.0
	5th	8th	11th
	2002-2003	2005-2006	2008-2009


S	cie	en	ce

Advanced	18.0	
Proficient	31.1	
Basic	35.9	
Below Basic	15.0	
	11th	
	2008-2009	









Math				
Advanced	26.4	22.7	42.1	19.0
Proficient	30.2	33.2	28.2	28.4
Basic	23.1	23.6	18.1	19.4
Below Basic	20.3	20.5	11.6	33.2
	5th	7th	8th	11th
	2003-2004	2005-2006	2006-2007	2009-2010

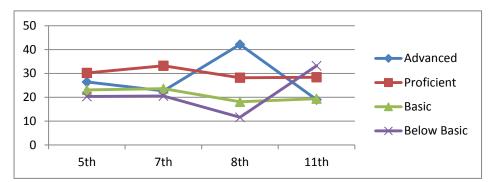
Reading					
Advanced	27.0	23.6	38.9	26.0	
Proficient	33.2	36.4	37.5	34.0	
Basic	19.9	22.3	13.0	17.2	
Below Basic	19.9	17.7	10.6	22.8	
	5th	7th	8th	11th	
	2003-2004	2005-2006	2006-2007	2009-2010	

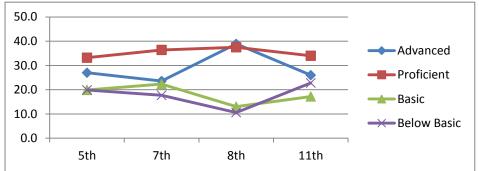
W	riti	ng
---	------	----

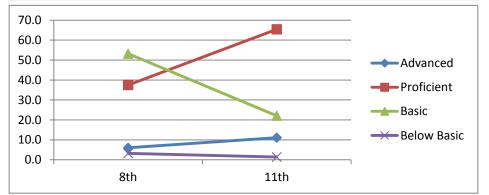
www.icing			
Advanced	6.0	11.1	
Proficient	37.5	65.4	
Basic	53.2	22.1	
Below Basic	3.2	1.4	
	8th	11th	
	2006-2007	2009-2010	

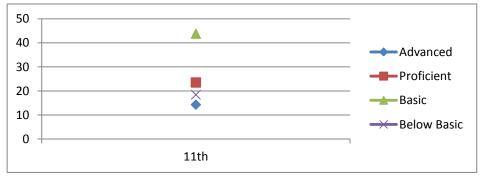
Science

Advanced	14.3
Proficient	23.5
Basic	43.8
Below Basic	18.4
	11th
	2009-2010

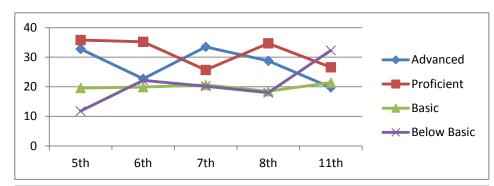


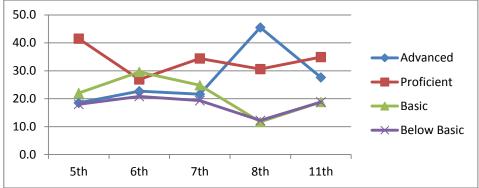


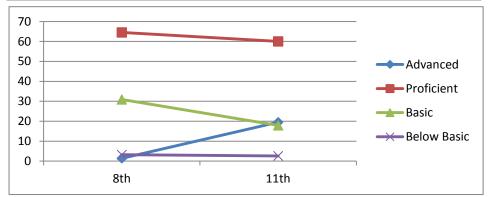


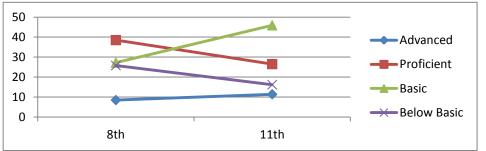


Math					
Advanced	32.8	22.7	33.5	28.8	19.8
Proficient	35.8	35.2	25.7	34.7	26.6
Basic	19.6	19.9	20.6	18.5	21.4
Below Basic	11.8	22.2	20.2	18.0	32.3
	5th	6th	7th	8th	11th
	2004-2005	2005-2006	2006-2007	2006-2007	2010-2011









Reading					
Advanced	18.5	22.7	21.6	45.5	27.6
Proficient	41.5	26.9	34.4	30.6	34.9
Basic	22.0	29.6	24.8	11.7	18.8
Below Basic	18.0	20.8	19.3	12.2	18.8
	5th	6th	7th	8th	11th
	2004-2005	2005-2006	2006-2007	2006-2007	2010-2011

Writing		
Advanced	1.4	19.5
Proficient	64.5	60.0
Basic	30.9	17.9
Below Basic	3.2	2.6
	8th	11th
	2006-2007	2010-2011

Sci	ρ	n	r	ρ
50	C	••	c	Ľ

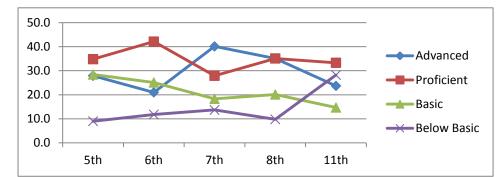
Advanced	8.5	11.4
Proficient	38.5	26.5
Basic	27.2	45.9
Below Basic	25.8	16.2
	8th	11th
	2006-2007	2010-2011

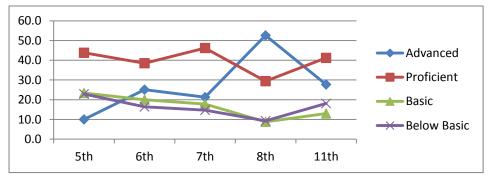
27.9	21.0	40.1	35.1	23.7
34.8	42.1	27.9	35.1	33.3
28.4	25.1	18.3	20.1	14.7
9.0	11.8	13.7	9.8	28.2
5th	6th	7th	8th	11th
2005-2006	2006-2007	2007-2008	2008-2009	2011-2012
	34.8 28.4 9.0 5th	34.8 42.1 28.4 25.1 9.0 11.8 5th 6th	34.8 42.1 27.9 28.4 25.1 18.3 9.0 11.8 13.7 5th 6th 7th	34.8 42.1 27.9 35.1 28.4 25.1 18.3 20.1 9.0 11.8 13.7 9.8 5th 6th 7th 8th

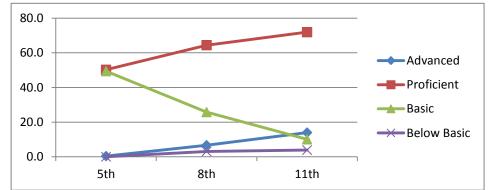
Reading					
Advanced	10.0	25.1	21.3	52.6	27.7
Proficient	43.8	38.5	46.2	29.4	41.2
Basic	23.4	20.0	17.8	8.8	13
Below Basic	22.9	16.4	14.7	9.3	18.1
	5th	6th	7th	8th	11th
	2005-2006	2006-2007	2007-2008	2008-2009	2011-2012

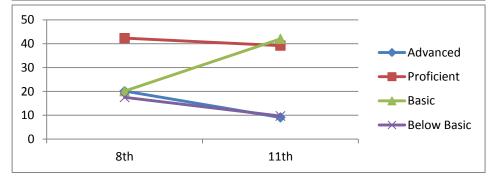
Writing			
Advanced	0.4	6.7	14
Proficient	50.2	64.4	71.9
Basic	49.4	25.8	10.1
Below Basic	0.0	3.1	3.9
	5th	8th	11th
	2005-2006	2008-2009	2011-2012

Science		
Advanced	20.1	9.1
Proficient	42.3	39.2
Basic	20.1	42
Below Basic	17.5	9.7
	8th	11th
	2008-2009	2011-2012









West Perry C Math Advanced Proficient Basic Below Basic	lass of 2014 52.0 36.0 11.0 1.0 3rd 2004-2005	28.5 45.5 12.5 13.5 4th 2005-2006	31.4 38.0 18.1 12.5 5th 2006-2007	23.8 27.2 22.3 26.7 6th 2007-2008	31.1 39.3 16.0 13.6 7th 2008-2009	51.2 29.4 10.0 9.5 8th 2009-2010	11th 2012-2013	60.0 50.0 40.0 30.0 20.0 10.0 0.0 3rd 4th 5th 6th 7th 8th 11th 60.0 Advanced Proficient Basic Below Basic
Reading Advanced Proficient Basic Below Basic	27.0 38.0 24.0 12.0 3rd 2004-2005	20.4 43.3 20.4 15.9 4th 2005-2006	12.5 36.6 27.1 23.8 5th 2006-2007	20.3 34.7 26.7 18.3 6th 2007-2008	35.0 33.0 20.9 11.2 7th 2008-2009	46.4 34.4 12.6 6.8 8th 2009-2010	11th 2012-2013	50.0 40.0 30.0 20.0 10.0 0.0 3rd 4th 5th 6th 7th 8th 11th 50.0 Advanced Proficient Basic Below Basic
Writing Advanced Proficient Basic Below Basic	0.0 48.6 51.0 0.4 5th 2006-2007	13.5 66.2 19.8 0.5 8th 2009-2010	11th 2012-2013					70.0 60.0 50.0 Advanced 40.0 Proficient 30.0 Basic 20.0 Below Basic 5th 8th 11th
Science Advanced Proficient Basic Below Basic	21.2 34.6 21.2 23.1 8th 2009-2010	11th 2012-2013						40 30 20 10 0 8th 11th 40 Advanced Proficient Basic XBelow Basic

West Perry Cl Math Advanced Proficient Basic Below Basic	49.0 32.0 11.0 7.0 3rd	33.5 11.1 19.8 4th	32.8 25.1	25.2 34.2 21.3 19.3 6th 2008-2009	44.7 28.6 13.1 13.6 7th 2009-2010	51.5 29.7 10.4 8.4 8th 2010-2011	11th 2013-2014	40.0 30.0 20.0 10.0	Advanced Proficient Basic Below Basic
Reading Advanced Proficient Basic Below Basic	27.0 35.0 20.0 18.0 3rd 2005-2006	20.7 41.3 19.0 19.0 4th 2006-2007	37.9 24.6 23.6 5th	25.2 32.2 24.8 17.8 6th 2008-2009	33.7 33.2 21.8 11.5 7th 2009-2010	61.5 21.2 9.1 8.2 8th 2010-2011	11th 2013-2014	40.0	 Advanced Proficient Basic Below Basic
Writing Advanced Proficient Basic Below Basic	1.5 33.0 64.5 1.0 5th 2007-2008	22.7 57.8 16.6 2.8 8th 2010-2011	11th					40.0 30.0 20.0	 Advanced Proficient Basic Below Basic
Science Advanced Proficient Basic Below Basic	21.9 42.8 18.4 16.9 8th	11th							 Advanced Proficient Basic Below Basic

8th 2010-2011 2013-2014

8th 11th

0

West Perry C Math Advanced Proficient Basic Below Basic	lass of 2016 32.9 50.3 15.4 1.4 3rd 2006-2007	34.5 36.5 9.1 19.8 4th 2007-2008	28.3 35.4 25.3 11.1 5th 2008-2009	39.6 35.6 13.9 10.9 6th 2009-2010	42.6 33.7 10.9 12.9 7th 2010-2011	54.2 29.7 9.9 6.3 8th 2011-2012	11th 2014-2015	60.0 50.0 40.0 30.0 20.0 10.0 0.0 3rd 4th 5th 6th 7th 8th 11th	Advanced Advanced Proficient Basic Below Basic
Reading Advanced Proficient Basic Below Basic	16.7 58.1 14.4 10.9 3rd 2006-2007	28.9 36.0 19.3 15.7 4th 2007-2008	22.7 33.8 23.2 20.2 5th 2008-2009	32.2 31.2 21.0 15.6 6th 2009-2010	38.8 32.3 16.4 12.4 7th 2010-2011	47.4 28.1 13.3 11.2 8th 2011-2012	11th 2014-2015	70 60 50 40 30 20 10 0 3rd 4th 5th 6th 7th 8th 11th	 Advanced Proficient Basic Below Basic
Writing Advanced Proficient Basic Below Basic	3.2 54.6 41.1 1.1 5th 2008-2009	61.3 12.1 2.0 8th	11th 2014-2015					70.0 60.0 50.0 40.0 30.0 20.0 10.0 0.0 5th 8th 11th	 Advanced Proficient Basic Below Basic
Science Advanced Proficient Basic Below Basic	45.8 40.8 11.3 2.1 4th 2007-2008		11th 2014-2015					50 40 30 20 10 0 4th 8th 11th	 Advanced Proficient Basic Below Basic

West Perry Cl Math Advanced Proficient Basic Below Basic	lass of 2017 38.9 37.9 17.2 5.9 3rd 2007-2008	37.3 33.3 13.9 15.4 4th 2008-2009	47.8 21.2 22.7 8.4 5th 2009-2010	46.1 28.0 10.9 15.0 6th 2010-2011	50 29.4 8.3 12.3 7th 2011-2012	8th 2012-2013	11th 2015-2016	60 50 40 30 20 10 0 3rd 4th 5th 6th 7th 8th 11th	 Advanced Proficient Basic Below Basic
Reading Advanced Proficient Basic Below Basic	19.2 52.7 17.2 10.8 3rd 2007-2008	26.4 32.3 19.4 21.9 4th 2008-2009	18.4 34.0 22.8 24.8 5th 2009-2010	32.7 30.1 22.4 14.8 6th 2010-2011	40 31.2 12.7 16.1 7th 2011-2012	8th 2012-2013	11th 2015-2016	60 50 40 30 20 10 0 3rd 4th 5th 6th 7th 8th 11th	Advanced Proficient Basic Below Basic
Writing Advanced Proficient Basic Below Basic	1.0 55.3 43.7 0.0 5th 2009-2010	8th 2012-2013	11th 2015-2016					60.0 50.0 40.0 30.0 20.0 10.0 0.0 5th 8th 11th	 Advanced Proficient Basic Below Basic
Science Advanced Proficient Basic Below Basic	41.1 41.1 13.2 4.6 4th 2008-2009	8th 2012-2013	11th 2015-2016					50.0 40.0 30.0 20.0 10.0 × 0.0 4th 8th 11th	 Advanced Proficient Basic Below Basic

West Perry Cl Math Advanced Proficient Basic Below Basic	ass of 2018 24.6 47.4 22.9 5.1 3rd 2008-2009	34.7 40.1 12.6 12.6 4th 2009-2010 2	38.5 36.2 18.4 6.9 5th 2010-2011	41.3 36.6 16.3 5.8 6th 2011-2012	7th 2012-2013	8th 2013-2014	11th 2016-2017	50 40 30 20 10 0 3rd 4th 5th 6th 7th 8th 11th	 Advanced Proficient Basic Below Basic
Reading Advanced Proficient Basic Below Basic	16.0 59.4 12.0 12.6 3rd 2008-2009	21.0 41.3 18.6 19.2 4th 2009-2010 2	13.9 40.5 30.1 15.6 5th 2010-2011	40 31.2 12.7 16.1 6th 2011-2012	7th 2012-2013	8th 2013-2014	11th 2016-2017	70.0 60.0 50.0 40.0 30.0 20.0 10.0 0.0 3rd 4th 5th 6th 7th 8th 11th	 Advanced Proficient Basic Below Basic
Writing Advanced Proficient Basic Below Basic	0.6 59.7 39.2 0.6 5th 2010-2011	8th 2013-2014 2	11th 2016-2017					70 60 50 40 30 20 10 0 5th 8th 11th	 Advanced Proficient Basic Below Basic
Science Advanced Proficient Basic Below Basic	41.6 41.6 10.2 6.6 4th 2009-2010	8th 2013-2014 2	11th 2016-2017					50 40 30 20 10 0 4th 8th 11th	 Advanced Proficient Basic Below Basic

West Perry Cl Math Advanced Proficient Basic Below Basic	ass of 2019 36.9 43.6 14.9 4.6 3rd 2009-2010	13.1 15.2 4th	37.8 31.6 20.2 10.4 5th 2011-2012	6th 2012-2013	7th 2013-2014	8th 2014-2015	11th 2017-2018	50.0 40.0 30.0 20.0 10.0 0.0 3rd 4th 5th 6th 7th 8th 11th	 Advanced Proficient Basic Below Basic
Reading Advanced Proficient Basic Below Basic	26.2 46.7 11.3 15.9 3rd 2009-2010	35.5 16.2 20.8 4th	23.3 40 18.7 17.6 5th 2011-2012	6th 2012-2013	7th 2013-2014	8th 2014-2015	11th 2017-2018	50 40 30 20 10 0 3rd 4th 5th 6th 7th 8th 11th	 Advanced Proficient Basic Below Basic
Writing Advanced Proficient Basic Below Basic	1.0 72.0 26.4 0.5 5th 2011-2012	8th 2014-2015	11th 2017-2018					80.0 60.0 40.0 20.0 0.0 5th 8th 11th	 Advanced Proficient Basic Below Basic
Science Advanced Proficient Basic Below Basic	37.4 40.9 17.2 4.5 4th 2010-2011		11th 2017-2018					50 40 30 20 10 0 4th 8th 11th	 Advanced Proficient Basic Below Basic

West Perry Cl Math Advanced Proficient Basic Below Basic	lass of 2020 36.2 44.1 12.8 6.9 3rd 2010-2011	34.6 39 9.9 16.5 4th 2011-2012	5th	6th 2013-2014	7th 2014-2015	8th 2015-2016	11th 2018-2019		 Advanced Proficient Basic Below Basic
Reading Advanced Proficient Basic Below Basic	23.4 50.5 10.1 16.0 3rd 2010-2011	17.4 47.9 21.5 13.2 4th 2011-2012	5th	6th 2013-2014	7th 2014-2015	8th 2015-2016	11th 2018-2019		 Advanced Proficient Basic Below Basic
Writing Advanced Proficient Basic Below Basic	5th 2012-2013	8th 2015-2016	11th 2018-2019						 Advanced Proficient Basic Below Basic
Science Advanced Proficient Basic Below Basic	61 33.9 3.4 1.7 4th 2011-2012	8th 2015-2016						40 20	 Advanced Proficient Basic Below Basic

